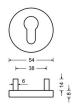
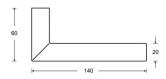
Product Information

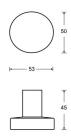












Standard fitting for wide style doors

ASSA ABLOY

L-shaped handle with flat knob

Product description

• The standard project fitting for wide style doors is suitable for use on doors without special requirements. The high-quality L-shaped handle on rose blends elegantly into any building. Durable brushed stainless steel as a modern and corrosion-resistant material is perfect for any environment where quality matters. This model is supplied with a flat knob.

Overview of Advantages

- Prepared for your door thickness
- Elegant Bevel handle

Note

• Compatible with locks of series N1000

Technical data

Exterior escutcheon	Flat knob
Protection rating	0
Handle	L-Form
Type of cylinder	Profile cylinder
Handle spindle	8 mm
Material	Standard, brushed stainless steel
Mounting	Rose
Door leaf thickness	91 - 100 mm
DIN-direction	DIN left
Article number	H301021X0816000

Article number	H301021X0816000	